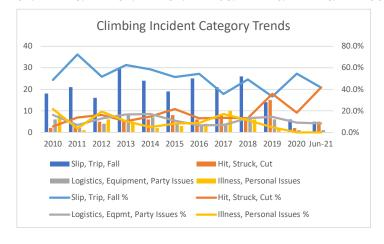
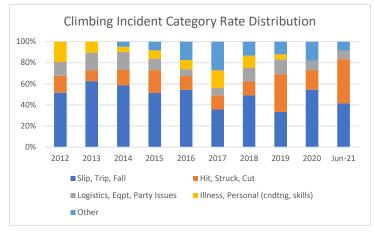
Climbing Ti	rip Days			4,009	4,340	3,759	4,070	4,161	4,332	4,309	3,869	692	885	33,628
Climbing In	cident Category	2010	2011	2012	2013	2014	2015	2016	2017	2018	2019	2020	Jun-21	Grand Total
Cilitibilig iii	icident category	2010	2011	2012	2013	2014	2013	2010	2017	2010	2013	2020	JUII-ZI	Total
Slip, Trip, F	all	18	21	16	30	24	19	25	21	26	14	6	5	223
Hit, Struck,	Cut	2	4	5	5	6	8	6	8	7	15	2	5	77
Logistics, E	quipment, Party Issues	6	2	4	8	7	4	3	4	7	6	1	1	54
Illness, Per	sonal Issues	8	1	6	5	2	3	4	10	6	2	0	0	47
Other		3	1	0	0	2	3	8	16	7	5	2	1	44
Grand Tota	l	37	29	31	48	41	37	46	59	53	42	11	12	445
Slip, Trip, F	all %	48.6%	72.4%	51.6%	62.5%	58.5%	51.4%	54.3%	35.6%	49.1%	33.3%	54.5%	41.7%	50.1%
Hit, Struck,	Cut %	5.4%	13.8%	16.1%	10.4%	14.6%	21.6%	13.0%	13.6%	13.2%	35.7%	18.2%	41.7%	17.3%
Logistics, E	qpmt, Party Issues %	16.2%	6.9%	12.9%	16.7%	17.1%	10.8%	6.5%	6.8%	13.2%	14.3%	9.1%	8.3%	12.1%
	sonal Issues %	21.6%	3.4%	19.4%	10.4%	4.9%	8.1%	8.7%	16.9%	11.3%	4.8%	0.0%	0.0%	10.6%



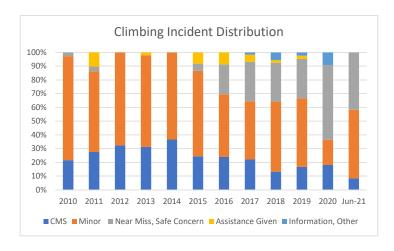


											Grand
Climbing Category Rates	2012	2013	2014	2015	2016	2017	2018	2019	2020	Jun-21	Total
Slip, Trip, Fall	4.0	6.9	6.4	4.7	6.0	4.8	6.0	3.6	8.7	5.6	6.6
Hit, Struck, Cut	1.2	1.2	1.6	2.0	1.4	1.8	1.6	3.9	2.9	5.6	2.3
Logistics, Eqpt, Party Issues	1.0	1.8	1.9	1.0	0.7	0.9	1.6	1.6	1.4	1.1	1.6
Illness, Personal (cndtng, skills)	1.5	1.2	0.5	0.7	1.0	2.3	1.4	0.5	-	-	1.4
Other	-	-	0.5	0.7	1.9	3.7	1.6	1.3	2.9	1.1	1.3
Grand Total	7.7	11.1	10.9	9.1	11.1	13.6	12.3	10.9	15.9	13.6	13.2

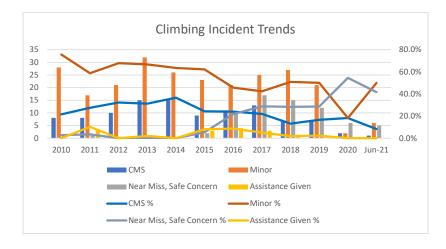




Climbing Incidents	2010	2011	2012	2013	2014	2015	2016	2017	2018	2019	2020	Jun-21	Grand Total
CMS	8	8	10	15	15	9	11	13	7	7	2	1	106
Minor	28	17	21	32	26	23	21	25	27	21	2	6	249
Near Miss, Safe Concern	1	1	0	0	0	2	10	17	15	12	6	5	68
Assistance Given	0	3	0	1	0	3	4	3	1	1	0	0	16
Information, Other	0	0	0	0	0	0	0	1	3	1	1	0	6
Total	37	29	31	48	41	37	46	59	53	42	11	12	445
CMS %	21.6%	27.6%	32.3%	31.3%	36.6%	24.3%	23.9%	22.0%	13.2%	16.7%	18.2%	8.3%	23.8%
Minor %	75.7%	58.6%	67.7%	66.7%	63.4%	62.2%	45.7%	42.4%	50.9%	50.0%	18.2%	50.0%	56.0%
Near Miss, Safe Concern %	2.7%	3.4%	0.0%	0.0%	0.0%	5.4%	21.7%	28.8%	28.3%	28.6%	54.5%	41.7%	15.3%
Assistance Given %	0.0%	10.3%	0.0%	2.1%	0.0%	8.1%	8.7%	5.1%	1.9%	2.4%	0.0%	0.0%	3.6%
Information, Other %	0.0%	0.0%	0.0%	0.0%	0.0%	0.0%	0.0%	1.7%	5.7%	2.4%	9.1%	0.0%	1.3%



Total



											Grand
Climbing Incident Rate	2012	2013	2014	2015	2016	2017	2018	2019	2020	Jun-21	Total
CMS	2.5	3.5	4.0	2.2	2.6	3.0	1.6	1.8	2.9	1.1	3.2
Minor	5.2	7.4	6.9	5.7	5.0	5.8	6.3	5.4	2.9	6.8	7.4
Near Miss, Safe Concern	-	-	-	0.5	2.4	3.9	3.5	3.1	8.7	5.6	2.0
Assistance Given	-	0.2	-	0.7	1.0	0.7	0.2	0.3	-	-	0.5
Information, Other	-	-	-	-	-	0.2	0.7	0.3	1.4	-	0.2
Total	7.7	11.1	10.9	9.1	11.1	13.6	12.3	10.9	15.9	13.6	13.2

